- Desk for office furniture made of 2 press-folded sheet metal stands 2mm thick.

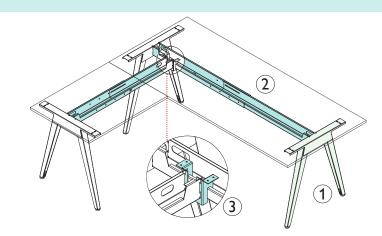
- Telescopic beam 800/2000 made of press-folded sheet metal; the beam can be electrified.
- Top placed on the frame
- Available accessories: bracket for end shelf support, bracket for extension, brackets for modesty panel and for 4-ways

ABE STAND / TELESCOPIC BEAM

_		
1	158 137 00	Pair of stans ABE P800
	154 137 00	Pair of stans ABE P600

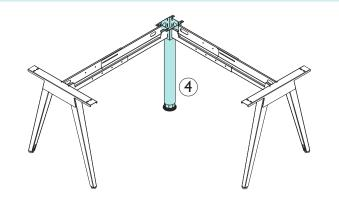
_		
(2)	112 241 00	Telescopic beam 80/120
	112 240 00	Telescopic beam 140/200
	112 064 00	Telescopic beam 140/240

112 243 00 Beam extension connection

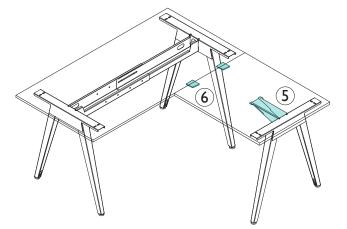


ACCESSORIES

118 753 00 Ø 80 Column for workstation



- 112 258 00 Lower Top Support
- 155 915 00 Pair of plates 49X46



_		
7	158 010 00	Pair of brackets for
		Modesty Panel 65x107

Pair of brackets for 112 251 00 Modesty Panel 166x217

157 200 00 Hanging PC holder

